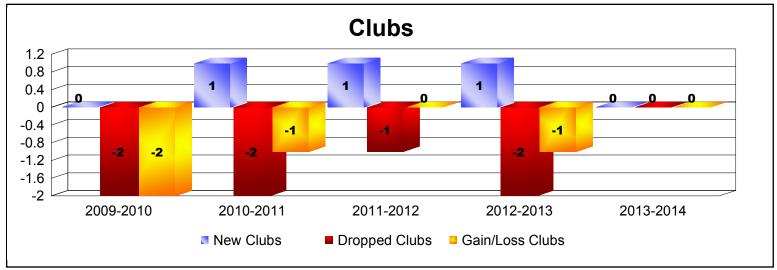
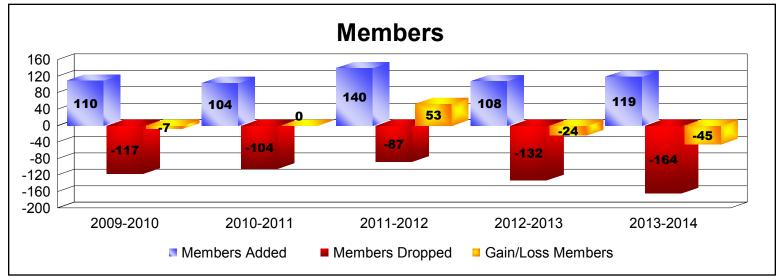
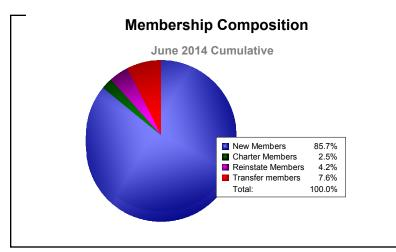
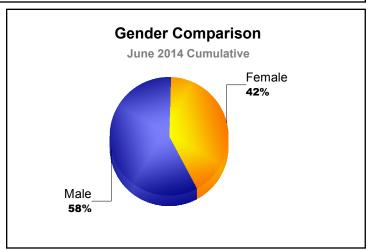
District O 3 As of June 2014 Cumulative

Year	New Clubs	Dropped Clubs	Gain/ Loss Clubs	New Members	Charter Members	Reinstate Members	Transfer Members	Total Member Added	Total Members Dropped	Gain/ Loss Members
2009-2010	0	-2	-2	106	3	1	0	110	-117	-7
2010-2011	1	-2	-1	79	23	0	2	104	-104	0
2011-2012	1	-1	0	101	33	4	2	140	-87	53
2012-2013	1	-2	-1	75	24	3	6	108	-132	-24
2013-2014	0	0	0	102	3	5	9	119	-164	-45
Average	1	-1	-1	93	17	3	4	116	-121	-5









MBR0065 Page 1 of 1 9/2/2014 12:32:41PM